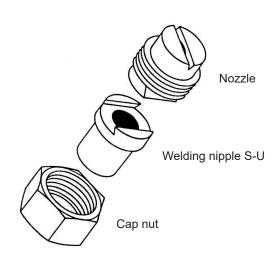
Nozzle Mouthpieces SU2-F and SU2-Z

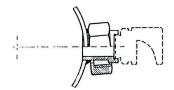
Dovetail nozzle system with undetachable nut

This system is fastened with a 3/4" cap nut which is undetachably welded to the welding nipple.

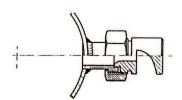




Nut is undetechably welded to welding nipple



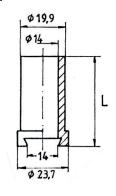
2.) Mounting and demounting of nozzle



3.) Mounted nozzle

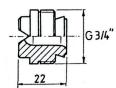
Welding nipple S-U

IIIu. 1



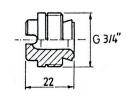
L = 26 or 46 mm other lengths on request

IIIu. 2



SU2-F - elliptical spray angle technical data correspond to page 7.12

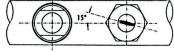
IIIu. 3



SU2-F - square spray angle technical data correspond to page 7.12

Installation diagram

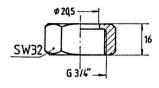




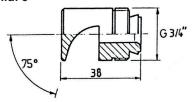
Flat fan nozzles offset by 15°

Cap nut

IIIu. 4



IIIu. 5



SU2-Z - wide-angle spray pattern technical data correspond to page 7.12

Illu. 7

Tongue-shaped noozles offset by 10° (optional after consultation)